

Selected Unaudited 2019 First Quarter Financial Data

16 May, 2019

Executive Summary



GEG: Strong Mass Performance, Challenging VIP Segment

- Q1 Group Net Revenue of \$13.0 billion, down 8% year-on-year and down 8% quarter-on-quarter
- Q1 Group Adjusted EBITDA of \$4.0 billion, down 8% year-on-year, down 8% quarter-on-quarter
- Played lucky in Q1 which increased Adjusted EBITDA by approximately \$111 million, normalized Q1 Adjusted EBITDA of \$3.9 billion, down 12% year-on-year and down 9% quarter-on-quarter
- Latest twelve months Adjusted EBITDA of \$16.5 billion, up 8% year-on-year, down 2% quarter-onquarter

Galaxy Macau™: Solid Mass Performance while Maintaining Margin

- Q1 Net Revenue of \$9.3 billion, down 6% year-on-year and down 11% quarter-on-quarter
- Q1 Adjusted EBITDA of \$3.0 billion, down 7% year-on-year, down 12% quarter-on-quarter
- Played lucky in Q1 which increased Adjusted EBITDA by approximately \$39 million, normalized Q1 Adjusted EBITDA of \$3.0 billion, down 13% year-on-year and down 8% quarter-on-quarter
- Hotel occupancy for Q1 across the five hotels was virtually 100%

Executive Summary



StarWorld Macau: Solid Mass Performance while Maintaining Margin

- Q1 Net Revenue of \$3.0 billion, down 7% year-on-year and flat quarter-on-quarter
- Q1 Adjusted EBITDA of \$949 million, down 5% year-on-year, up 6% quarter-on-quarter
- Played lucky in Q1 which increased Adjusted EBITDA by approximately \$68 million, normalized Q1 Adjusted EBITDA of \$881 million, down 5% year-on-year and down 13% quarter-on-quarter
- Hotel occupancy for Q1 was virtually 100%

Broadway Macau™: A Unique Family Friendly Resort, Strongly Supported By Macau SMEs

- Q1 Net Revenue of \$151 million, up 6% year-on-year and up 5% quarter-on-quarter
- Q1 Adjusted EBITDA of \$15 million, up 15% year-on-year, up 88% quarter-on-quarter
- Played lucky in Q1 which increased Adjusted EBITDA by approximately \$4 million, normalized Q1 Adjusted EBITDA of \$11 million, up 10% year-on-year and up 57% quarter-on-quarter
- Hotel occupancy for Q1 was 95%

Executive Summary



Balance Sheet: Healthy Balance Sheet

- Cash and liquid investments increased from \$45.8 billion as at 31 December 2018 to \$49.3 billion as at 31 March 2019 while net cash increased from \$37 billion to \$42.5 billion sequentially
- Debt of \$6.8 billion as at 31 March 2019, down from \$8.8 billion as at 31 December 2018, primarily reflects ongoing treasury yield management initiative
- Paid the previously announced special dividend of \$0.45 per share on 26 April 2019

Development Update: Increasing Commitment To Macau With Resort Enhancements And Development Works For Cotai Phases 3 & 4

- Galaxy Macau[™] and StarWorld Macau Continue to proceed on a \$1.5 billion property enhancement program to increase attractiveness and competitiveness
- Cotai Phases 3 & 4 Continue with development works for Phases 3 & 4, with a strong focus on non-gaming, primarily targeting MICE, entertainment, family facilities and also including gaming
- Hengqin Refining our plans for a lifestyle resort to complement our high-energy entertainment resorts in Macau
- International Continuously exploring opportunities in overseas markets, including Japan





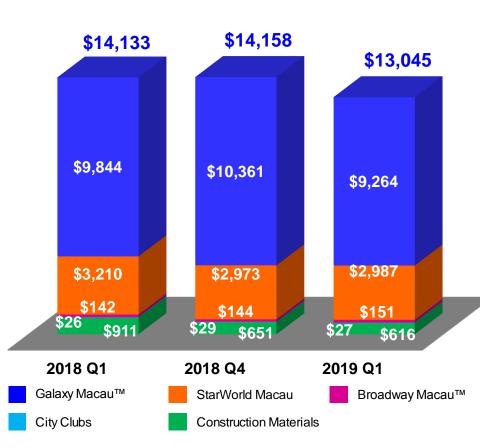
銀娛 GEG

Q1 2019 Results





Group Net Revenue in Q1 2019 decreased 8% YoY and 8% QoQ to \$13.0 billion



	YoY	QoQ
GEG Total	(8)%	(8)%
Galaxy Macau™	(6)%	(11)%
StarWorld Macau	(7)%	0%
Broadway Macau™	+6%	+5%
City Clubs	+4%	(7)%
Construction Materials	(32)%	(5)%

GEG Net Revenue (HK\$'m)

GEG Adjusted EBITDA Q1 2019



QoQ

(8)%

(12)%

+6%

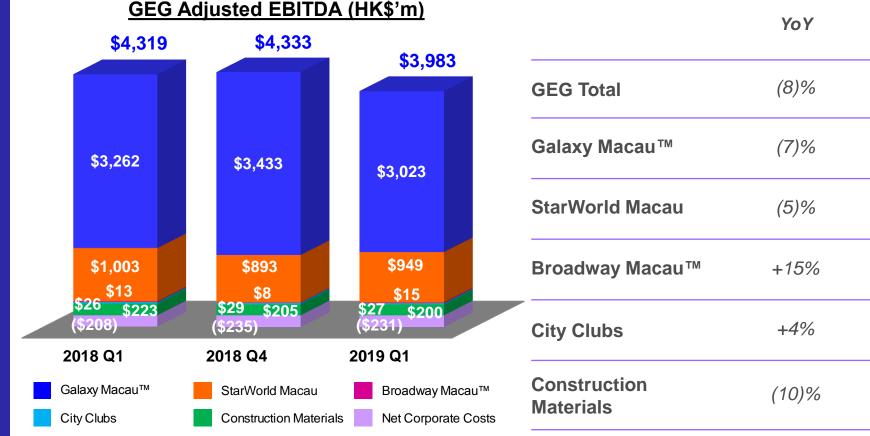
+88%

(7)%

(2)%

Group Adjusted EBITDA in Q1 2019 decreased 8% YoY and 8% QoQ to \$4.0 billion

- Played lucky which increased EBITDA by approx. \$111 million
- Normalized EBITDA decreased 12% YoY and 9% QoQ to \$3.9 billion























Galaxy Macau[™] Q1 2019 Adjusted EBITDA decreased 7% YoY and 12% QoQ to \$3.0 billion

Net Revenue of \$9.3 billion decreased 6% YoY and 11% QoQ

- VIP win decreased 27% YoY and 21% QoQ to \$5.3 billion
- Mass win grew 12% YoY and decreased 2% QoQ to \$5.1 billion
- Non-gaming revenue grew 2% YoY and decreased 2% QoQ to \$1.1 billion, including \$305 million of net rental revenue
- Hotel occupancy for Q1 across the five hotels was virtually 100%

Adjusted EBITDA of \$3.0 billion decreased 7% YoY and 12% QoQ

- Played lucky which increased Adjusted EBITDA by approx. \$39 • million
- Normalized Adjusted EBITDA decreased 13% YoY and 8% QoQ to \$3.0 billion
- HKFRS Adjusted EBITDA Margin of 33%

Galaxy Macau™	YoY	QoQ
Total Gross Revenue	(10)%	(12)%
Total Net Revenue	(6)%	(11)%
Adjusted EBITDA	(7)%	(12)%

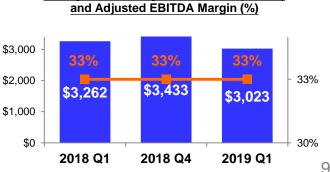
Gaming (Gross)

Total Gaming Revenue	(11)%	(12)%
Slots Win	(1)%	(12)%
Mass Win	+12%	(2)%
VIP Win #	(27)%	(21)%

includes Jinmen

Non-Gaming Revenue	+2%	(2)%

Galaxy Macau[™] Adjusted EBITDA (HK\$'m)













StarWorld Macau Q1 2019 Adjusted EBITDA decreased 5% YoY and grew 6% QoQ to \$949 million StarWorld Macau YoY QoQ

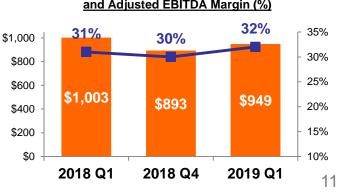
Net Revenue of \$3.0 billion decreased 7% YoY and was flat QoQ

- VIP win decreased 19% YoY and 9% QoQ to \$2.2 billion
- Mass win grew 2% YoY and 7% QoQ to \$1.7 billion
- Non-gaming revenue grew 6% YoY and decreased 4% QoQ to \$129 million, including \$14 million of net rental revenue
- Hotel occupancy in Q1 2019 was virtually 100%

Adjusted EBITDA of \$949 million decreased 5% YoY and grew 6% QoQ

- Played lucky which increased Adjusted EBITDA by approx. \$68 million
- Normalized Adjusted EBITDA decreased 5% YoY and 13% QoQ to \$881 million
- HKFRS Adjusted EBITDA Margin of 32%


Starworld Macau	YOY	QOQ
Total Gross Revenue	(10)%	(2)%
Total Net Revenue	(7)%	0%
Adjusted EBITDA	(5)%	+6%
Gaming (Gross)		
VIP Win	(19)%	(9)%
Mass Win	+2%	+7%
Slots Win	+7%	+10%
Total Gaming Revenue	(10)%	(2)%
Non-Gaming Revenue	+6%	(4)%



星隆



















Broadway Macau[™] Q1 2019 Adjusted EBITDA of \$15 million, versus \$13 million in Q1 2018 Broadway Macau[™] YoY QoQ</sup>

Net Revenue of \$151 million, versus \$142 million in prior year and \$144 million in Q4 2018

- Mass win of \$70 million decreased 4% YoY and grew 8% QoQ
- Revenue mix was approx. 50% non-gaming and 50% gaming
- Hotel occupancy for Q1 was 95%

Adjusted EBITDA of \$15 million versus \$13 million in prior year and \$8 million in Q4 2018

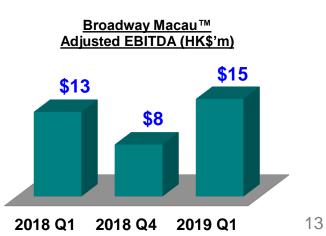
 Played lucky which increased Adjusted EBITDA by approx. \$4 million

Broadway Macau™	YoY	QoQ
Total Gross Revenue	+7%	+5%
Total Net Revenue	+6%	+5%
Adjusted EBITDA	+15%	+88%

Gaming (Gross)

Mass Win	(4)%	+8%
Slots Win	+50%	+15%
Total Gaming Revenue	+2%	+9%

Non-Gaming Revenue	+12%	0%



City Clubs Q1 2019



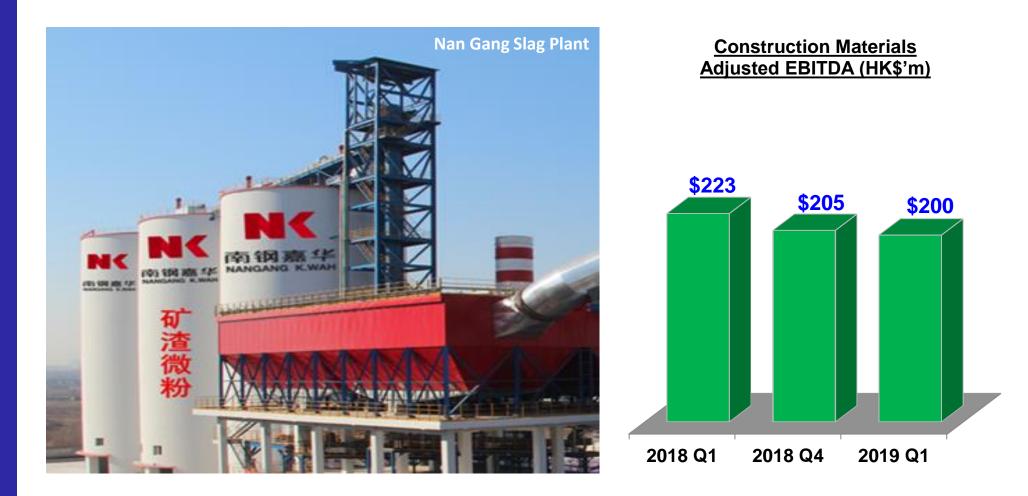
City Clubs Q1 2019 Adjusted EBITDA grew 4% YoY and decreased 7% QoQ to \$27 million



Construction Materials Q1 2019



Q1 2019 Adjusted EBITDA decreased 10% YoY to \$200 million



Selected Awards in Q1 2019



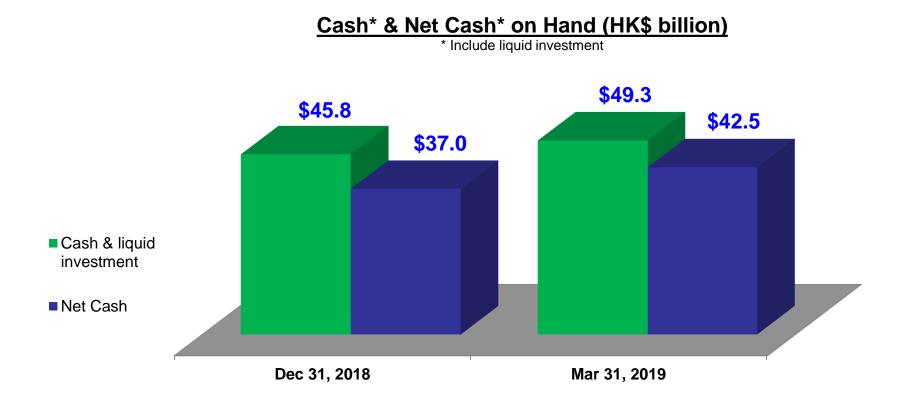
	Award	Presenter
GEG	Gaming Operator of the Year Australia & Asia	 12th International Gaming Awards
	✤ Integrated Resort of the Year	✤ 12 th International Gaming Awards
	✤ Best Wedding Venue	New Express Fashion Awards 2018
Galaxy Macau™	Asia's Most Popular Parent-Child Travel Resort City Supreme Award	The 19 th Golden Horse Awards of China
	2018 Platinum International Aquatic Safety Award - Grand Resort Deck	✤ Jeff Ellis & Associates (E&A)
	Romantic Wedding Venue – Integrated Resort of the Year	All About Wedding Awards 2018
StarWorld Macau	✤ Asia's Best Catering Service Hotel Supreme Award	The 19th Golden Horse Awards of China
Construction Materials Division	Occupational Health Award 2018-19 – Joyful @ Healthy Workplace Best Practices Award (Enterprise / Organisation) - Excellence Award	 Occupational Safety and Health Council

Cash and Debt Update



Balance Sheet: Healthy Balance Sheet

- GEG continues to remain well capitalized with Cash and Liquid Investments of \$49.3 billion and net cash position of \$42.5 billion as at 31 March 2019
- Debt of \$6.8 billion as at 31 March 2019 primarily reflects ongoing treasury yield management initiative with virtually no core debt



GEG Development Update

Cotai - The Next Chapter

- GEG is uniquely positioned for long term growth
- We continue with development works for Phases 3 & 4, which will include approximately 4,500 hotel rooms, including family and premium high end rooms, 400,000 square feet of MICE space, a 500,000 square feet 16,000-seat multi-purpose arena, F&B, retail and casinos, among others
- We look forward to formally announcing our development plans in the future





GEG Development Update

銀娛GEG

Galaxy Macau[™] and StarWorld Macau

- To maintain our attractiveness and competitiveness, we are proceeding on a \$1.5 billion property enhancement program for Galaxy Macau[™] and StarWorld Macau
- This program not only enhances our attractiveness, but also includes preparation work for the effective future integration and connectivity of Phases 3 & 4

Hengqin

 We continue to make progress with our concept plan for a lifestyle resort on Hengqin that will complement our high energy resorts in Macau

International Including Japan

- We continue to actively pursue opportunities in Japan
- We view Japan as a great long term growth opportunity that will complement our Macau operations and our other international expansion ambitions
- GEG, together with Monte-Carlo SBM from the Principality of Monaco and our Japanese partners, look forward to bringing our brand of World Class IRs to Japan

Summary

Corporate

- Q1 2019 Adjusted EBITDA of \$4.0 billion, down 8% YoY
- Paid the previously announced special dividend of \$0.45 per share on 26 April 2019

Operations

- Galaxy Macau[™] reports \$9.3 billion of Net Revenue and \$3.0 billion of Adjusted EBITDA in Q1 2019, down 6% and 7% YoY respectively
- StarWorld Macau reports \$3.0 billion of Net Revenue and \$949 million of Adjusted EBITDA in Q1 2019, down 7% and 5% YoY respectively
- Broadway Macau[™] reports \$151 million of Net Revenue and \$15 million of Adjusted EBITDA in Q1 2019

Financing

- Cash and liquid investments of \$49.3 billion and net cash of \$42.5 billion at 31 March 2019
- Debt of \$6.8 billion as at 31 March 2019

Development Pipeline

- Proceeding on a \$1.5 billion enhancement program for Galaxy Macau[™] and StarWorld Macau
- Cotai Phases 3 & 4 Continue with development works for Phases 3 & 4, with a strong focus on non-gaming, primarily targeting MICE, entertainment, family facilities and also including gaming
- Hengqin Continue to make progress with our concept plan for a lifestyle resort on Hengqin that will complement our high energy resorts in Macau
- International Continuously exploring opportunities in overseas markets, including Japan

Positioned for Growth



GEG commenced with a vision

"To be globally recognized as Asia's leading gaming & entertainment corporation"

We are delivering upon our vision

Disclaimer



This document and any verbal presentation or discussion have been prepared by Galaxy Entertainment Group Limited (the "Company") solely for your personal reference. The information provided has not been independently verified. No representation or warranty express or implied is made as to, and no reliance should be placed on, the fairness, accuracy, completeness or correctness of such information or opinions contained herein. The information provided should be considered in the context of the circumstances prevailing at the time and has not been, and will not be, updated to reflect material developments which may occur after the date of the presentation. None of the Company nor any of its respective affiliates, advisers or representatives shall have any liability whatsoever (in negligence or otherwise) for any loss howsoever arising from any use of this document or its contents or otherwise arising in connection with this document.

This document contains statements that reflect the Company's beliefs and expectations about the future. These forward-looking statements are based on a number of assumptions about the Company's operations and factors beyond the Company's control, and accordingly, actual results may differ materially from these forward-looking statements. The Company does not undertake to revise forward-looking statements to reflect future events or circumstances.

This document and the accompanying verbal presentation contain proprietary information and no part of it may be reproduced, redistributed or passed on, directly or indirectly, to any other person (whether within or outside your organization / firm) or published, in whole or in part, for any purpose.



Selected Unaudited 2019 First Quarter Financial Data

16 May, 2019